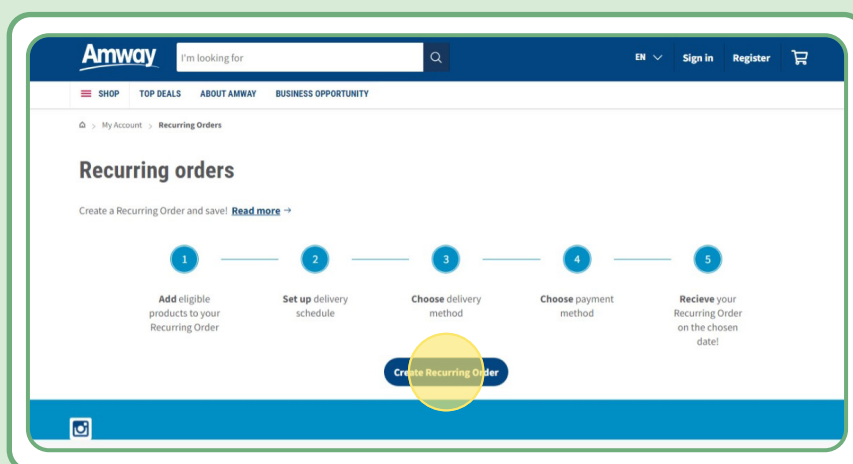
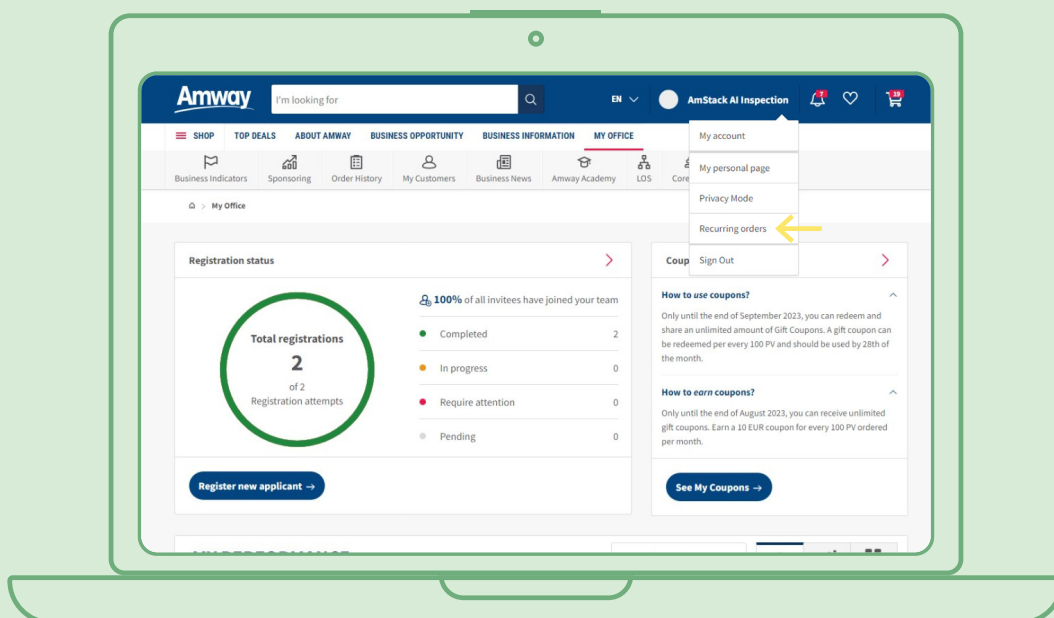


# Kordustellimuse seadistamine viie lihtsa sammuga



Pärast sisselogimist klõpsake oma konto nimel ja valige Kordustellimus. Seejärel kuvatakse viie etapiga juhised ja Üleskutse tegevusele: **Kordustellimuse loomine**.



# Sisukord

<b>1. Kordustellimuse loomine viie sammuga</b>	<b>3</b>
• 1. samm. Pärast valiku „Kordustellimuse loomine“ klõpsamist lisage oma kordustellimusele nimi.	3
• 2. samm. Valige meelepärane kuupäev ja sagedus.	4
• 3. samm. Valige tarneaadress.	4
• 4. samm. Valige makseviis.	5
• 5. samm. Kinnitage oma kordustellimus ja viige see lõpule.	5
<b>2. Aktiivse kordustellimuse redigeerimine</b>	<b>6</b>
• Kiire meetod toodete lisamiseks kordustellimusele.	7
<b>3. Kordustellimuse tühistamine</b>	<b>8</b>

# 1. samm.

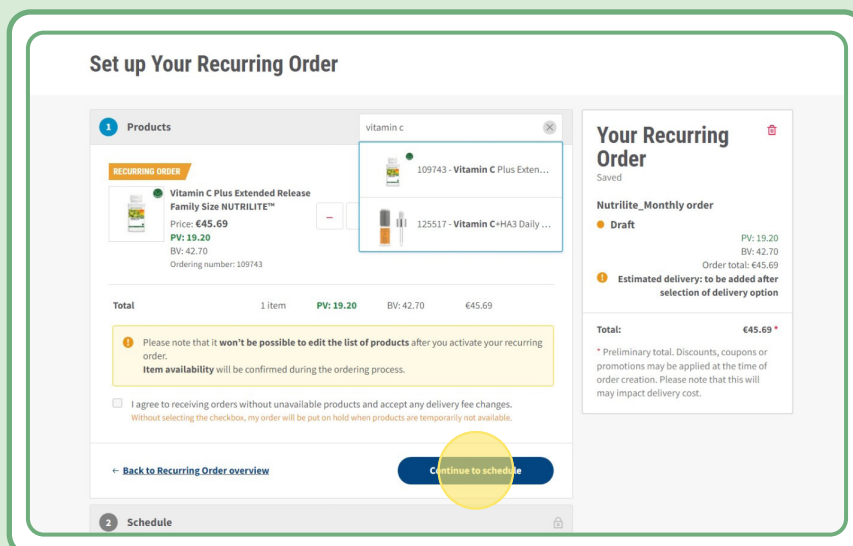
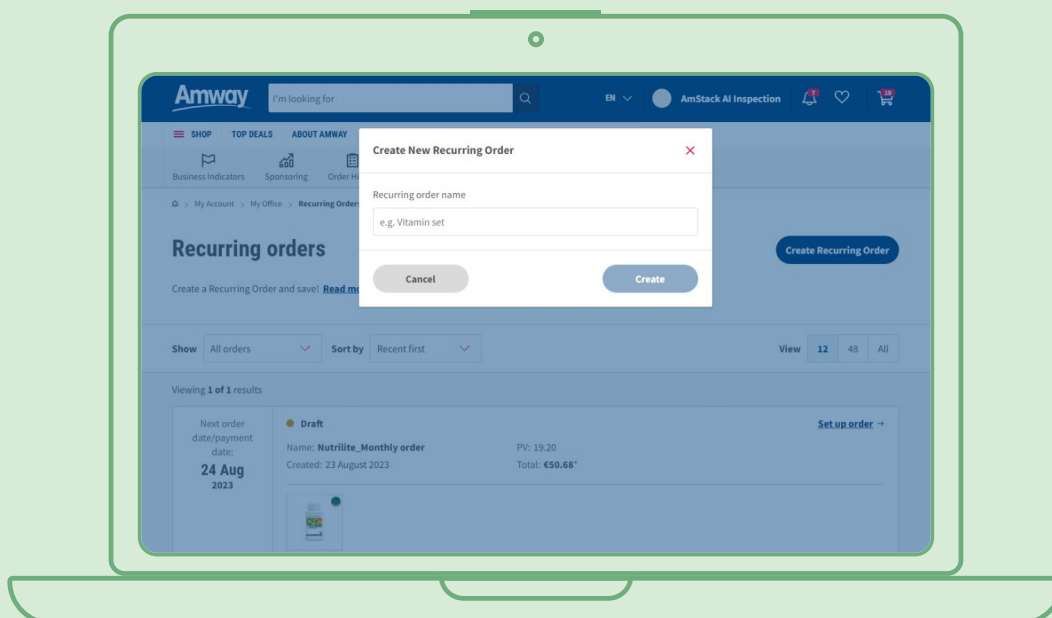
## Pärast valiku „Kordustellimuse loomine“ klõpsamist lisage oma kordustellimusele nimi.

Seejärel võite toodete lisamiseks otsida neid nime või tellimusenumbri järgi.

Pärast soovitud toote lisamist klõpsake järgmisesse etappi liikumiseks „Jätka ajakavastamisega“.

Pidage meeles, et kõik Amway tooted on saadaval kordustellimiseks. Sellele vaatamata pakume eksklusiivset soodustust valitud toodetele. Kordustellimuse eritoodete lisateabe saamiseks klõpsake linki:

[https://www.amway-estonia.com/Pood/c/100000#!labels=GIFT\\_WITH\\_PURCHASE%2CPV\\_PROMOTION%2CSPECIAL\\_DEAL%2CRECURRING\\_ORDER&page=0&view=48](https://www.amway-estonia.com/Pood/c/100000#!labels=GIFT_WITH_PURCHASE%2CPV_PROMOTION%2CSPECIAL_DEAL%2CRECURRING_ORDER&page=0&view=48)



## 2. samm.

### Valige meelepärane kuupäev ja sagedus

**Set up Your Recurring Order**

Products Edit

**2 Schedule**

How often would you like to receive your Recurring Order?

Set date Next order date  
Set up the date for your order **24 Aug 2023**

24/08/2023

Choose frequency

☒ Every month ☐ Every 2 months ☐ Every 3 months

[Back to Products](#) [Continue to delivery](#)

**3 Estimated delivery**

**Your Recurring Order**

Saved

**Nutrilite\_Monthly order**

**Draft**

PV: 19.20  
BV: 42.70  
Order total: €45.69  
**Estimated delivery: €4.99**

**Total: €50.68 \***

\* Preliminary total. Discounts, coupons or promotions may be applied at the time of order creation. Please note that this will may impact delivery cost.

## 3. samm.

### Valige tarneaadress.

Pidage meeles, et lisanduda võib kohaletoimetamistasu, kui tellimuse väärtus on tasuta tarne summast väiksem.

**3 Estimated delivery**

Choose your delivery method

☒ Delivery to address

Choose your delivery address

☒ Benzstr. 11B-C  
Benzstr. 11B-C  
Puchheim  
Germany  
82178

Based on your address, the following delivery options are available to you

☒ Home  
DHL Home - 2 day(s) **€4.99**

☐ Home

**Nutrilite\_Monthly order**

**Draft**

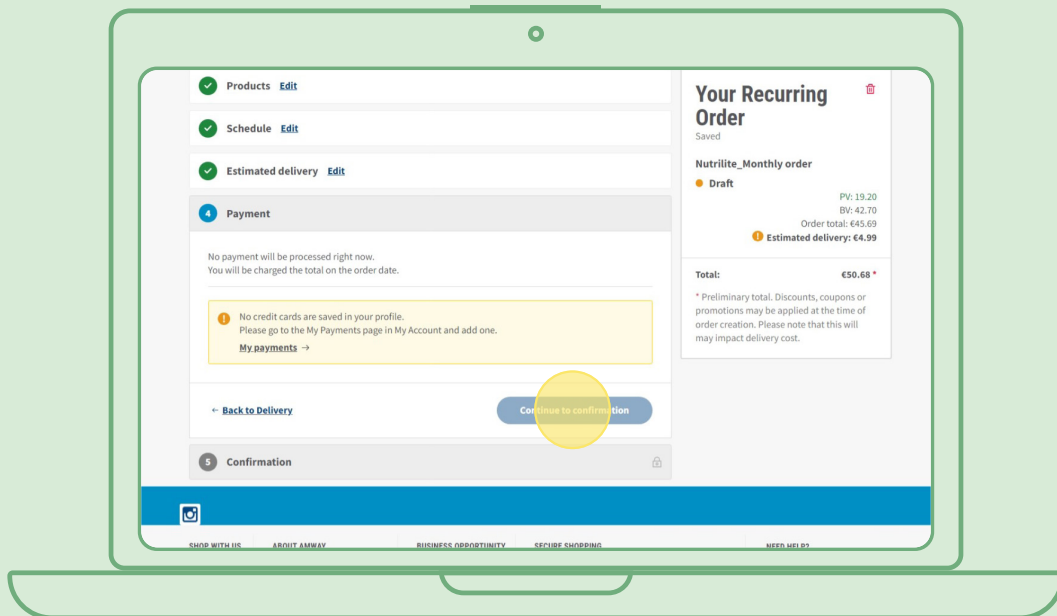
PV: 19.20  
BV: 42.70  
Order total: €45.69  
**Estimated delivery: €4.99**

**Total: €50.68 \***

\* Preliminary total. Discounts, coupons or promotions may be applied at the time of order creation. Please note that this will may impact delivery cost.

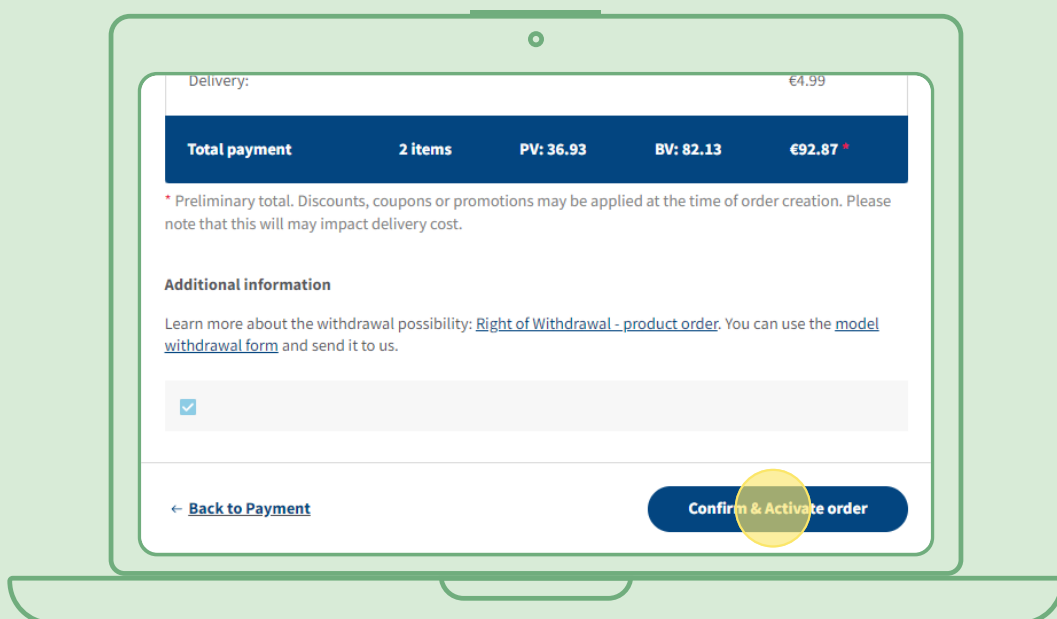
## 4. samm.

### Valige makseviis.



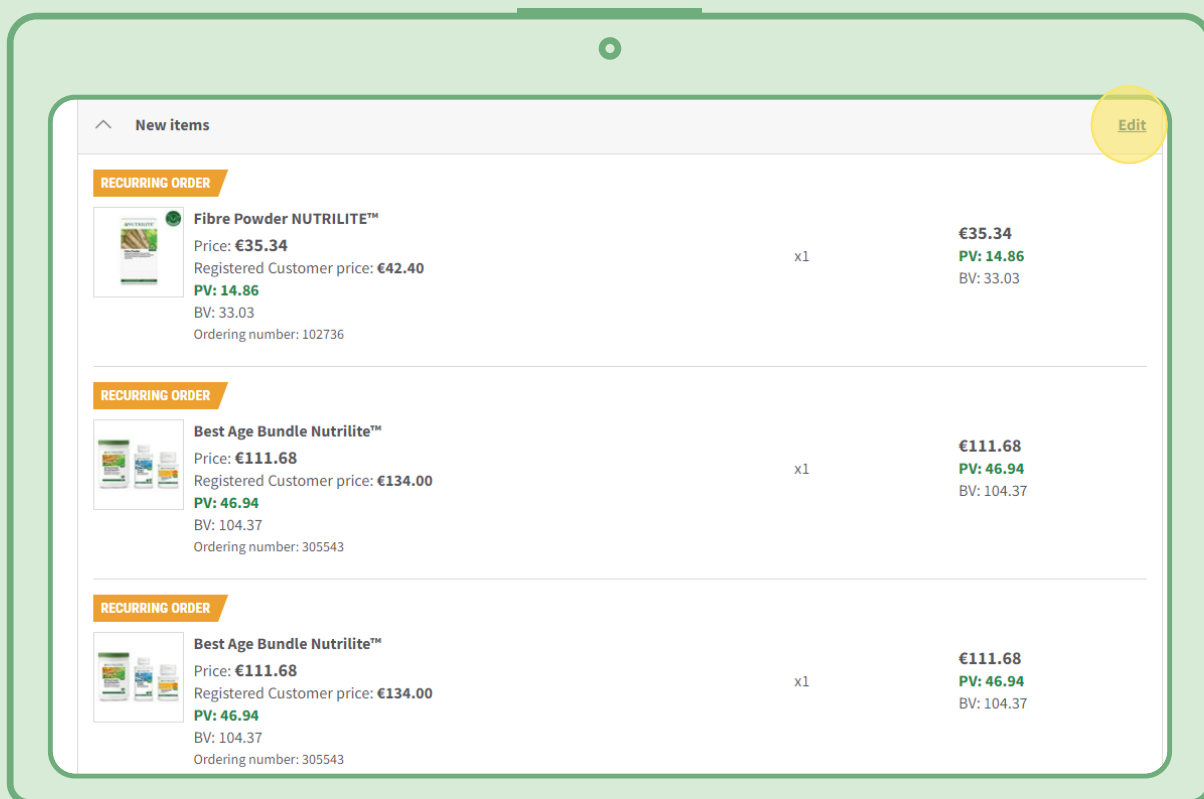
## 5. samm.

### Kinnitage oma kordustellimus ja viige see lõpule.



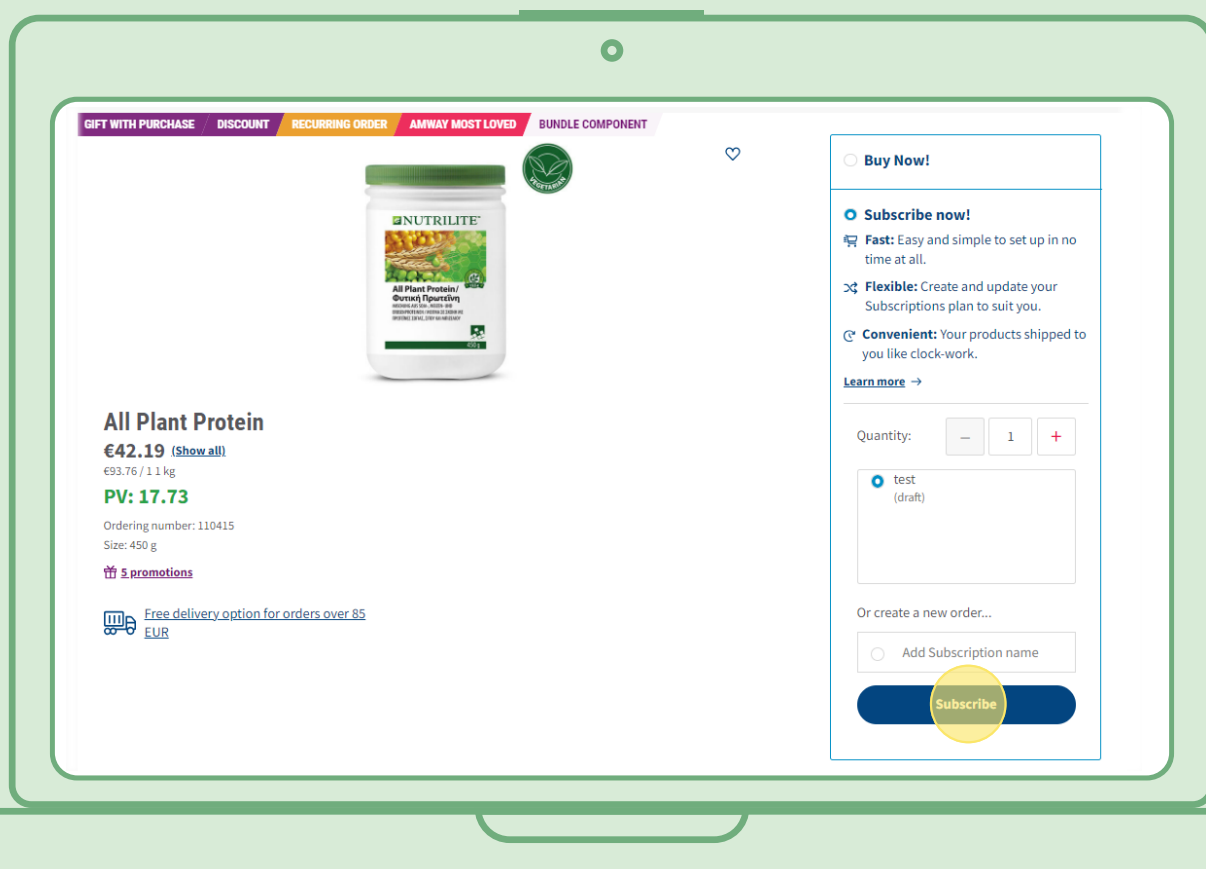
# Aktiivse kordustellimuse redigeerimine

Valige toodete muutmiseks (lisamine/eemaldamine) aktiivne kordustellimus. Valige toodete loendi alas „Redigeeri“, seejärel võite tooteid vastavalt oma soovile lisada või eemaldada.



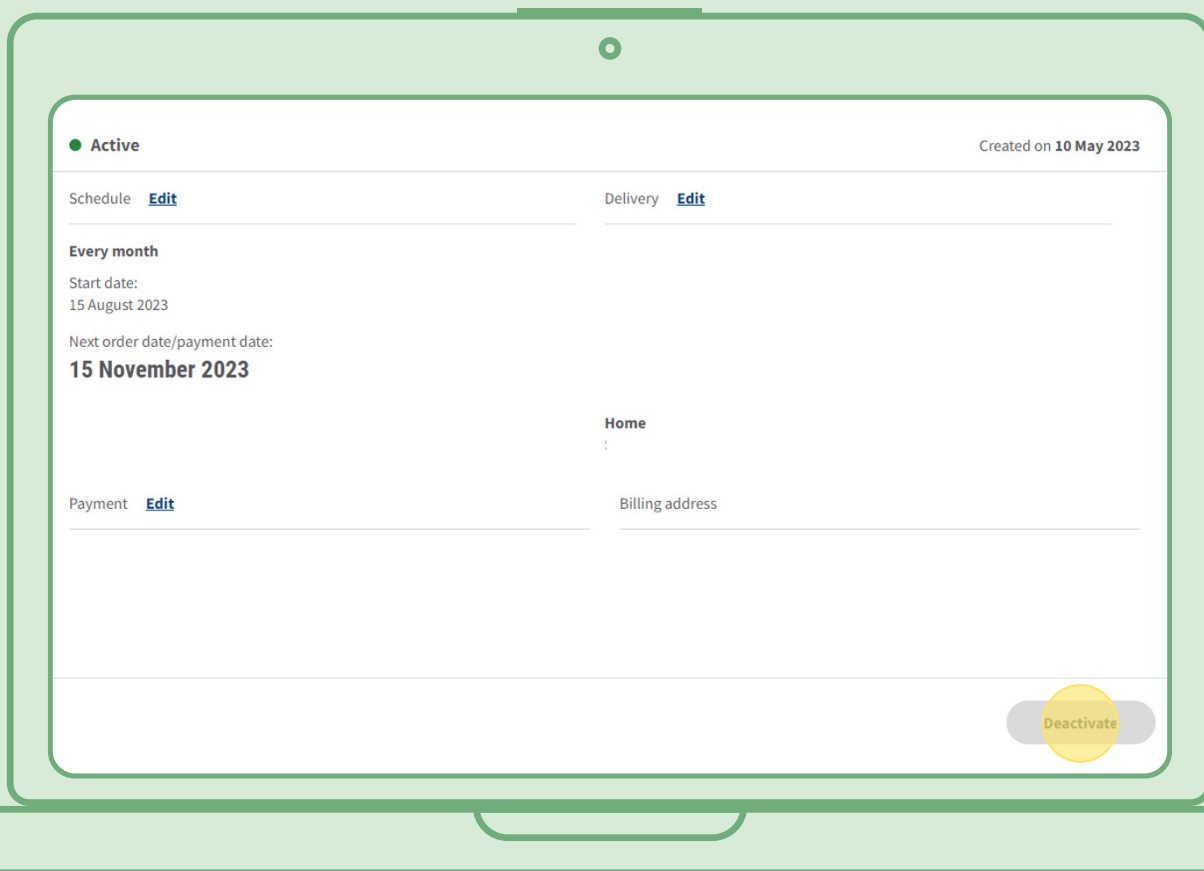
# Kiire meetod toodete lisamiseks kordustellimusele

Valige toote leheküljel „Telli kohe“ ja siis kordustellimus, mida soovite tootele lisada. Seejärel klõpsake valikut „Telli“.



# Kordustellimuse tühistamine

Valige kordustellimus, mille soovite tühistada. Avage ja valige „Desaktiveeri“.



The illustration shows a laptop screen with a subscription management interface. The interface is divided into several sections:

- Header:** On the left, there is a green dot followed by the text "Active". On the right, it says "Created on 10 May 2023".
- Schedule Section:** Labeled "Schedule" with an "Edit" link. Below it, it says "Every month".
- Start Date:** "Start date: 15 August 2023".
- Next Order Date:** "Next order date/payment date: 15 November 2023".
- Delivery Section:** Labeled "Delivery" with an "Edit" link.
- Home Section:** Labeled "Home" with a colon ":" below it.
- Payment Section:** Labeled "Payment" with an "Edit" link.
- Billing Address Section:** Labeled "Billing address".
- Deactivate Button:** A yellow circular button with the text "Deactivate" is located in the bottom right corner of the interface.